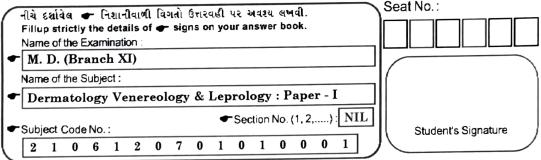
BB-2106120701010001 M. D. (Branch XI) Examination April - 2022

Dermatology Venereology & Leprology : Paper - I (Applied Anatomy, Physiology, Pathology, Microbiology, Pharmacology)

Time : 3 Hours]

[Total Marks : 100

Instruction :



1 Enumerate all contact dermatoses. Explain pathogenesis 25 of allergic contact dermatitis and interpretation of patch test.

OR

- (a) Describe structure, function and important antigenic components of a hemidesmosome.
- (b) Describe clinical features and management of blistering diseases associated with hemidesmosome.
- 2 Describe Neonatal Disorders caused by trans-placental 25 transfer of maternal autoantibodies.
- 3 Describe histopathological differential diagnosis of 25 Non-infectious Granulomas.

4 Short notes :

- (a) Histopathology of Lichen planus
- (b) Bilastine
- (c) Roseola infantum
- (d) Trichomycosis axillaris
- (e) Café au lait macules.

25

BB-2106120701020001 M. D. (Branch XI) Examination

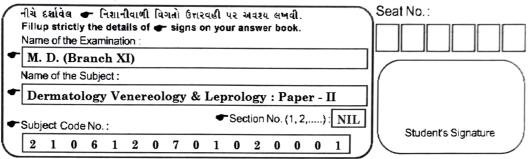
April - 2022

Dermatology Venereology & Leprology : Paper - II (Dermatology & Dermatotherapeutics)

Time : 3 Hours]

[Total Marks : 100

Instruction :



1 Classify Mucinoses. Describe in detail primary mucinoses. 25 OR

Infantile haemangioma - classification, pathogenesis, clinical features, complications and management.

- 2 Describe in details pregnancy related dermatoses. 25
- **3** Etiopathology Clinical features and management of **25** erythroderma.
- 4 Write short notes :
 - (a) Post kala azar dermal leishmaniasis
 - (b) Urticaria Pigmentosa
 - (c) Clouston Syndrome
 - (d) Fixed drug eruption
 - (e) Biofilms.

25


BB-2106120701030001 M. D. (Branch XI) Examination April - 2022

Dermatology Venereology & Leprology : Paper-III (Venereology & Leprology)

Time : 3 Hours]

[Total Marks : 100

Instruction :



1 Describe anatomy of female genitalia. Describe clinical 25 features, complications & management of congenital syphilis.

OR

1 Enlist the causes of Genital ulcer. Describe in detail 25 about diagnosis & management of sexually acquired Genital ulcerative disease.

2 Describe in details :

(a) Side effects of WHO multidrug treatment (MDT) for 15 leprosy. Management of dapsone hypersensitivity syndrome.

(b) NRTIs.

3 STI control programme of NACO. 25

4 Short notes : 25

- (a) Prophylaxis in leprosy.
- (b) Boosted Protease inhibitors.
- (c) Enumerate animal models for leprosy.
- (d) Jarisch-Herxheimer reaction in syphilis.
- (e) Female condom.

BB-2106120701030001]

10



BB-2106120701040001 MD (Branch XI) Examination April - 2022

Dermatology Venereology & Leprology : Paper-IV (Applied Medicine, Surgery, PSM, Pharmacology pertaining to Dermatology, Venereology & Leprology)

Time : 3 Hours]

[Total Marks : 100

સૂચના / Instructions :

(1)

` '																	_					
	નીચે દર્શાવેલ 🖝 નિશાનીવાળી વિગતો ઉત્તરવહી પર અવશ્ય લખવી.									\mathcal{A}	Seat No.:											
	Fillup s	trictly	y the	detai	ils o	f 🖝	sigr	is or	ι γοι	ur an	swei	boo	k.									
	Name o	of the l	Exam	inatic	on :													1				
•	MD	(Bra	nch	XI)													/					-
	Name o	of the S	Subje	ct :													(
•	Derr	nato	logy	v Ve	ene	reo	logy	y &	L	epro	olog	;у:	P۶	pei	r-IV							
•	Subject	t Cod	e No.	:					•	Sect	tion M	No. ('	1, 2,.):	Ni	1		Stu	dent'	s Siar	nature	
	2 1	0	6	1	2	0	7	0	1	0	4	0	0	0	1	J	$\overline{\ }$			o oigi		

1	Use of Laser on face in Dermatology.							
	OR							
1	Cutaneous manifestations of diabetes.							
2	Clinical classifications and medical management of	25						
	androgenetic alopecia.							
3	Biologics for treatment of Psoriasis.	25						
4	Write short notes :	25						
	(a) Topical anesthesia in dermatosurgery.							
	(b) Complications of tattoo.							
	(c) Sirolimus.							
	(d) Dermal fillers.							
	(e) Exogenous Ochronosis.							